

The scale of our challenge or opportunity

6.100.000 m³

of liquid storage capacity


Export to +70 countries worldwide

45 million tons

of transport fuels throughput / year*



Welcome to the port of Amsterdam







European seaport in numbers

THE RESIDENCE OF THE PARTY OF T

Inland shipping calls (no. ships in NZKG, 2021)

67,842

Port related employment (no. of jobs, 2023)

73.009

Ambition non-fossile revenues

65%

(2025)

Position sea port in Western Europe 2021

4th



Companies in port area (no. In Amsterdam Westpoort)

1612

Gross site issue (in hectares, 2022)

46.7


Sea shipping calls (no. ships in NZKG, 2021)

7591



78.6






A global hub for renewable fuels



Our role

Attract production, convert storage

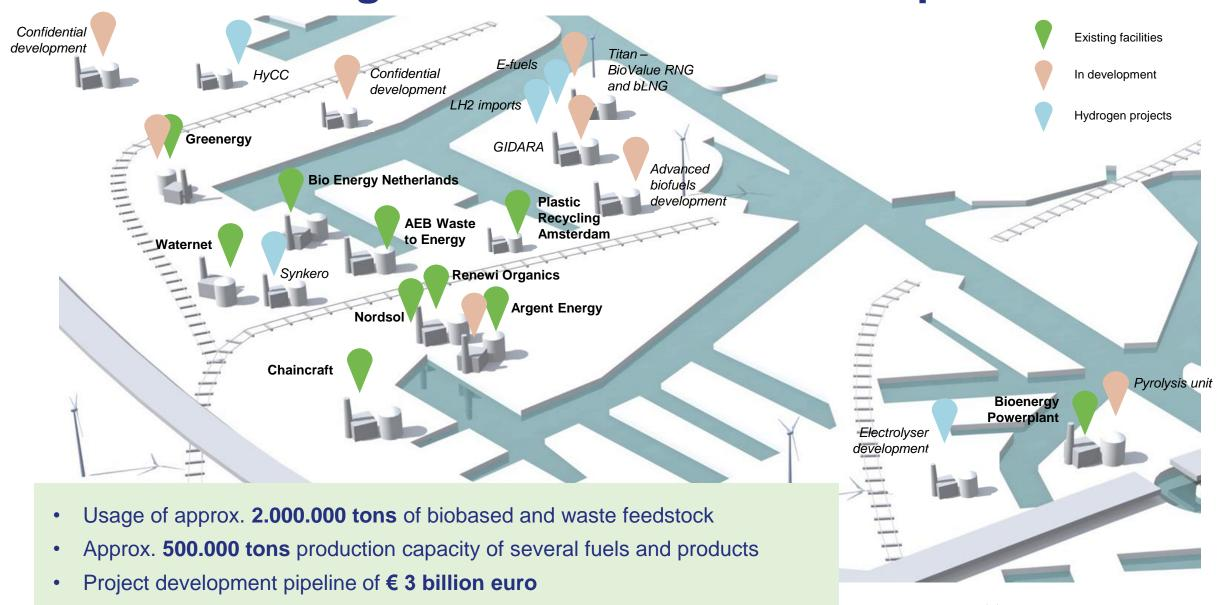




Our role

- ✓ We offer dedicated space and attract investments
- ✓ We invest in infrastructure
- ✓ We bring parties together and create new value chains

One of the larger sustainable industrial port clusters



Port of Amsterdam

Continued investments in the biofuels space



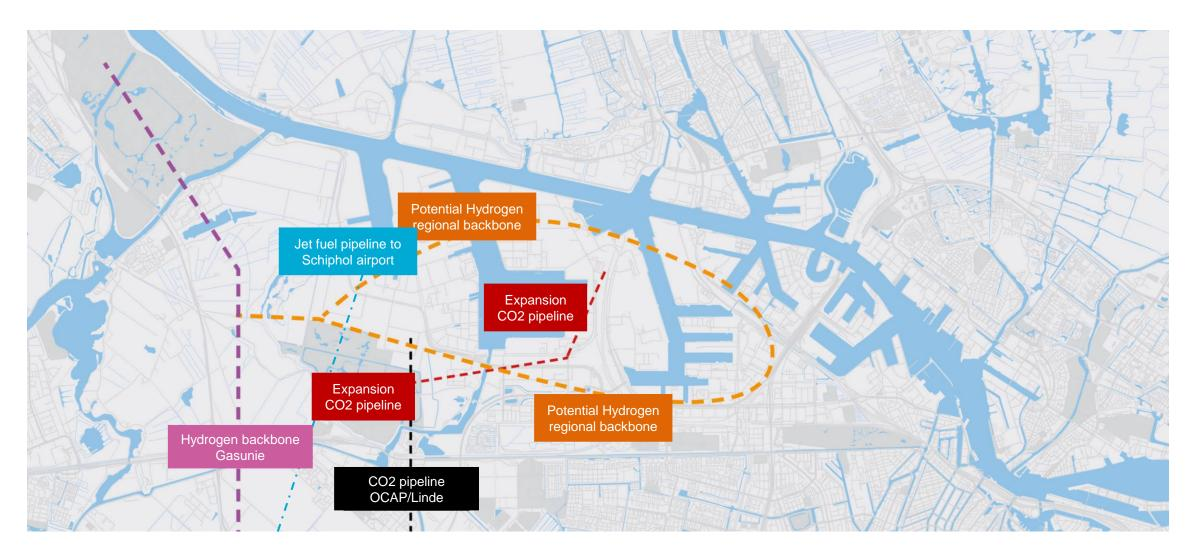
7 mln. tons of renewable fuel throughput in 2022



Source: Greenergy

Source: Argent Energy

We co-develop hydrogen and CO₂ infrastructure



We bring parties together to develop new value

chains













Challenges ahead

- 1. Current investment climate in Europe
- 2. Current investment climate in Europe
- 3. Current investment climate in Europe



Site selection

Be part of a better port?

Biofuels storage

Alternative fuel bunkering

Hydrogen offtakers





Would you like to know more about the possibilities?



Joey van Elswijk
Commercial Manager Renewable fuels
+31 6 103 23 881
Joey.van.elswijk@portofamsterdam.com



Mark Eggens
Commercial Manager Energy
+31 6 836 36 245
Mark.eggens@portofamsterdam.com

